Responder Struck-By Fatalities SURVIVAL ALERT UPDATE

- The significant increase in the number of Responder Struck-By fatalities in 2019 as compared to 17 in 2018. A 153% increase.
- 43 fatalities:
 - 9 Firefighters/EMS Personnel
 - 17 Law Enforcement Officers
 - 14 Towing & Recovery Personnel
 - 3 Mobile Mechanics
 - 0 DOT/SSP
 - 0 DPW
 - 0 Other

As well as untold injuries that have yet to be reported

National TIM Responder Training Program Implementation Progress

- As of December 17, 2019



Train-the-Trainer Sessions

- 455 sessions with 12,542 participants
- 23% of participants have provided training



In-Person Responder Training

• 16,361 sessions with 373,347 participants



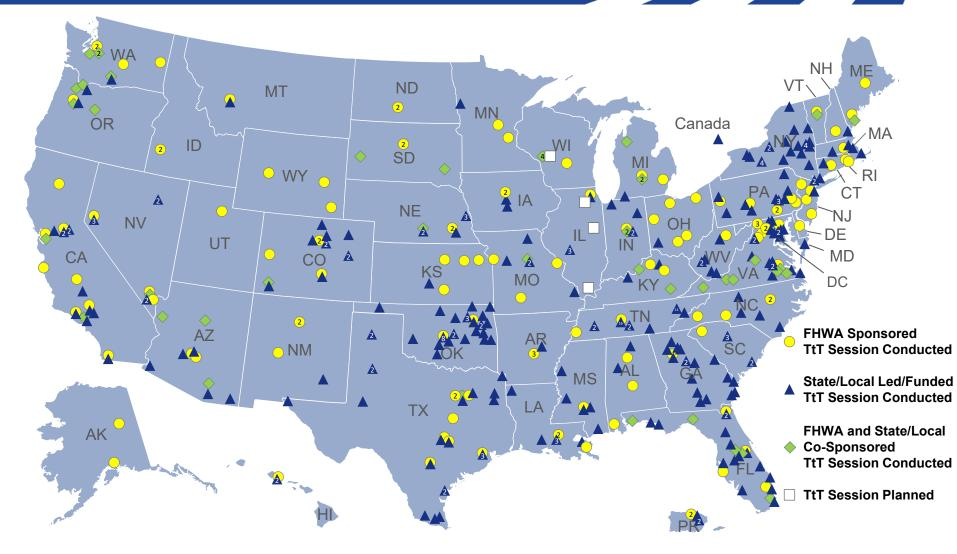
Web-Based Training (WBT)

- 63,544 total | 44,296 NHI | 4,996 Other
- 14,252 ERSI Responder Safety Learning Network

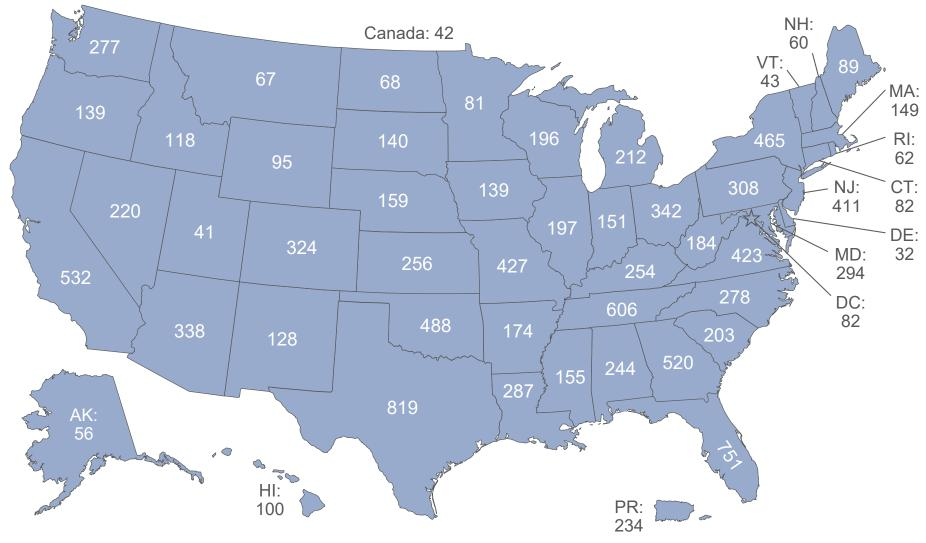


Total Trained: 449,433

TIM Training Program Implementation Progress Train-the-Trainer (TtT) Sessions

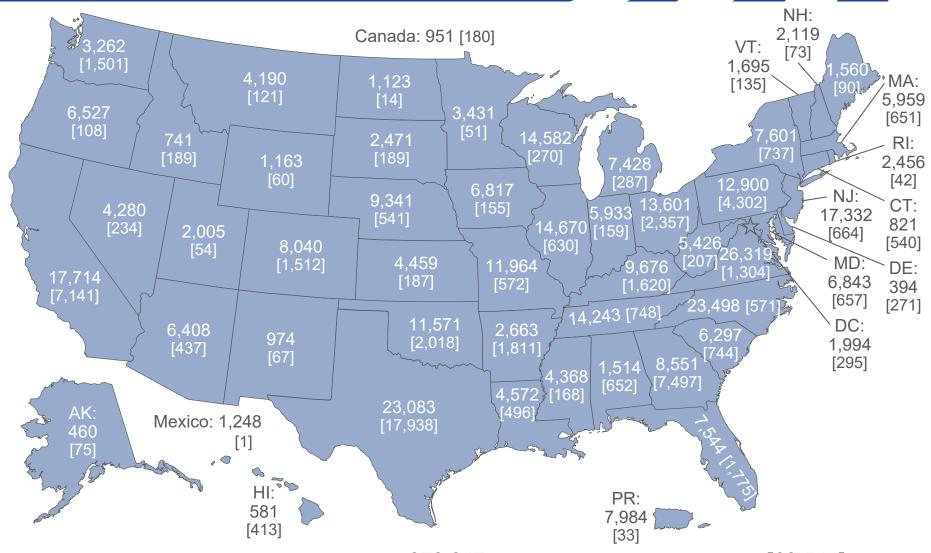


TIM Training Program Implementation Progress TtT Session Participants



TIM Training Program Implementation Progress Responder Training: In-Person & WBT

- As of December 17, 2019



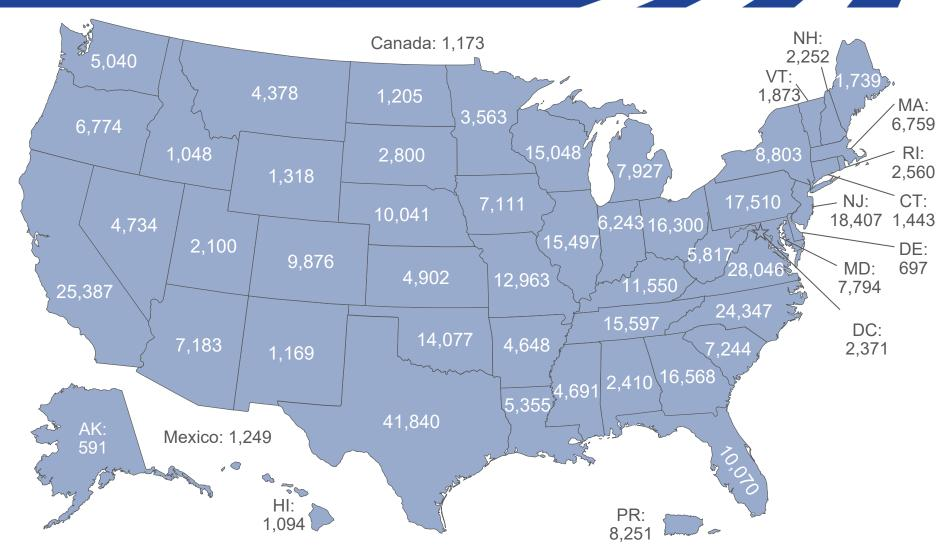
Number of Responders Trained:

In-Person - **373,347**

Web-Based Training (WBT) - [

- [63,544]

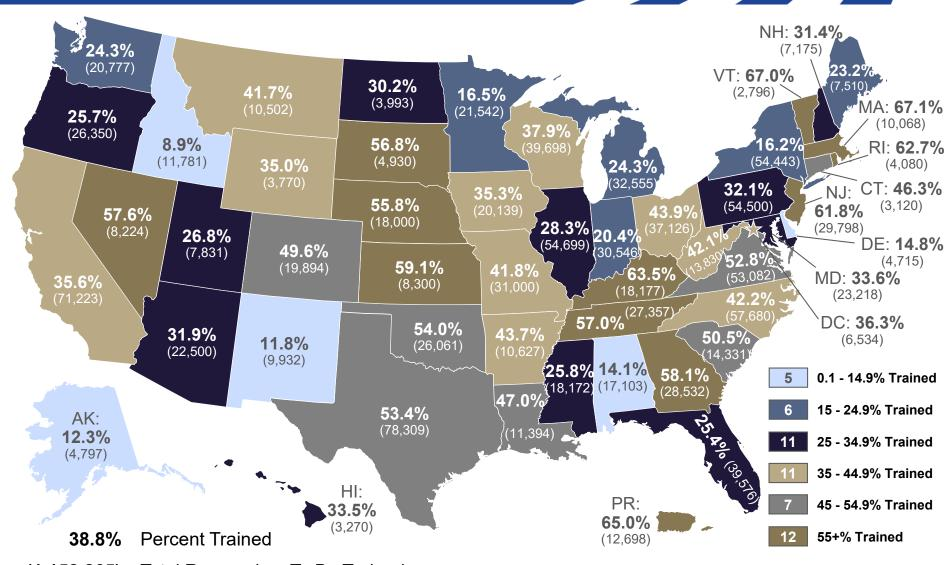
TIM Training Program Implementation Progress Total Trained



449,433 Total Trained

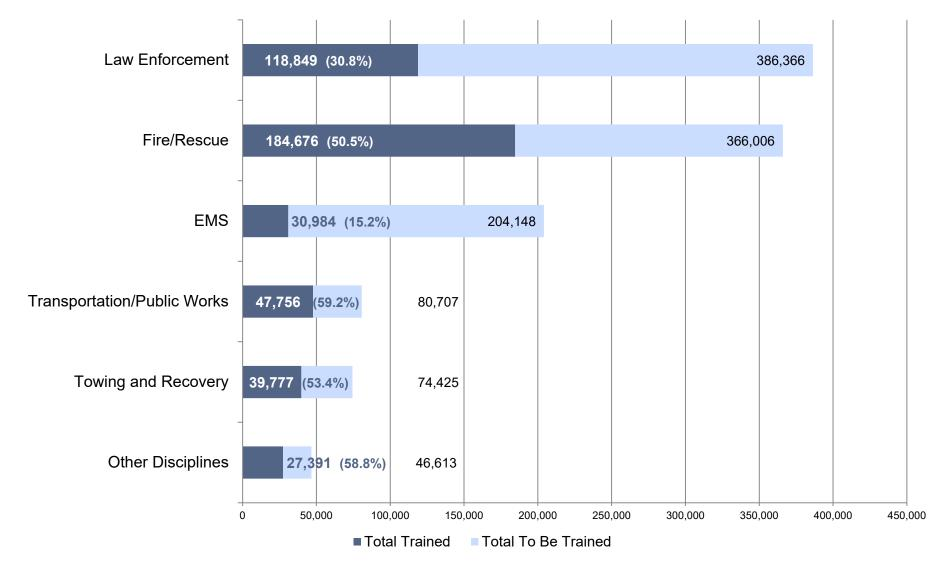
TIM Training Program Implementation Progress Percent Trained – Goal of 45%

- As of December 17, 2019



(1,158,265) Total Responders To Be Trained

TIM Training Program Implementation Progress Total Trained By Discipline



^{*} The NHI WBT total for the time period between 10/01/14 and 09/30/16 is reported as "Other Disciplines"

FHWA Office of Operations

Thank you, be safe!

Jim Austrich

James.Austrich@dot.gov

202-366-0731

Paul Jodoin

Paul.Jodoin@dot.gov

(202) 366-5465